Effective February 2016 Supersedes August 2015

# BUSSMAN

# Low-Peak<sup>™</sup> LPJ Class J 600Vac/300Vdc, 1-60A, dual element, time-delay fuses







open fuse indication

# Catalog symbol:

- LPJ-(amp)SP (non-indicating)
- LPJ-(amp)SPI (indicating)

# **Description**:

Bussmann<sup>®</sup> series Ultimate protection LPJ Class J dual element, current-limiting, time-delay fuses available with optional open fuse indication. Timedelay - 10 seconds (minimum) at 500% of rated current.

# **Specifications:**

#### Ratings

- Volts
  - · 600Vac
  - 300Vdc
- · Amps 1-60A
- IR
  - 300kA Vac RMS Sym.
  - · 100kA Vdc

#### Agency information

- UL® Listed, Guide JDDZ, File E4273
- CSA® Certified, Class 1422-02, File 53787, Class J per CSA 22.2 No. 248.
- CF
- RoHS compliant



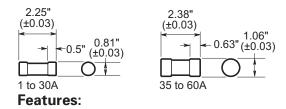
Catalog numbers (amps) – non-indicating fuses					
LPJ-1SP	LPJ-3SP	LPJ-7SP*	LPJ-25SP*		
LPJ-1-1/4SP	LPJ-3-2/10SP	LPJ-8SP*	LPJ-30SP*		
LPJ-1-6/10SP	LPJ-3-1/2SP	LPJ-9SP*	LPJ-35SP*		
LPJ-1-8/10SP	LPJ-4SP	LPJ-10SP*	LPJ-40SP*		
LPJ-2SP	LPJ-4-1/2SP	LPJ-12SP*	LPJ-45SP*		
LPJ-2-1/4SP	LPJ-5SP	LPJ-15SP*	LPJ-50SP*		
LPJ-2-1/2SP	LPJ-5-6/10SP	LPJ-17-1/2SP*	LPJ-60SP*		
LPJ-2-8/10SP	LPJ-6SP*	LPJ-20SP*			

Open fuse indication available by inserting the suffix "I," e.g., LPJ-15SPI. Requires 75Vac minimum voltage.

#### Carton quantity:

Amp rating	Carton qty.	
1–60	10	

#### **Dimensions - in**



- Industry's only UL Listed and CSA Certified fuse with a 300kA interrupting rating that allows for simple, worry-free installation in virtually any application.
- Fast short-circuit protection and dual-element, time-delay performance provide ultimate protection.
- Reduces existing fuse inventory by up to 33% when upgrading to Low-Peak fuses.
- Consistent 2:1 ampacity ratios for all Low-Peak fuses make selective coordination easy.
- Long time-delay minimizes needless fuse openings due to temporary overloads and transient surges.
- Current-limitation protects downstream components against damaging thermal and magnetic effects of short-circuit currents.
- Dual-element fuses have lower resistance than ordinary fuses so they run cooler. They can often be sized for back-up protection against motor burnout from overload or single-phasing if other overload protective devices fail.
- Proper sizing can provide "no damage" Type 2 coordinated protection for NEMA® and IEC® motor controllers.
- Space-saving package for equipment downsizing.

# **Recommended fuse blocks and holders:**

Fuse amps	1-Pole	2-Pole	3-Pole			
			5-1 016			
Modular open blocks with optional covers						
0-30	JM60030-1_	JM60030-2_	JM60030-3_			
35-60	JM60060-1_	JM60060-2_	JM60060-3_			
"Pyramid" blocks						
0-30	_	_	JP60030-3_			
CH holders						
0-30	CH30J1_	CH30J2_	CH30J3_			
35-60	CH60J1_	CH60J2_	CH60J3_			
Safety J <sup>™</sup> holders						
0-30	JT60030_	_	_			
35-60	JT60060_	_				

For additional information on the Class J fuse blocks and holders, see data sheets no. 10289 (modular open blocks), no.1108 (pyramid blocks), no. 2144 (CH) and no. 1152 (Safety J).

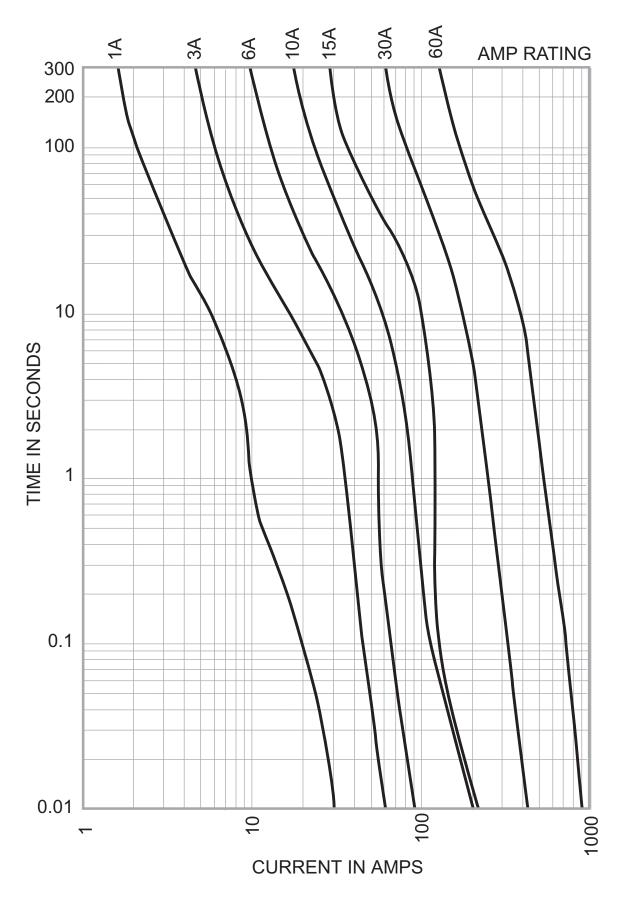
#### **Fuse reducers for Class J fuses:**

Equipment fuse clips	Desired fuse (case) size	Catalog numbers (pairs)
60A	30A	J-63
1004	30A	J-13
100A ·	60A	J-16
200A	60A	J-26†

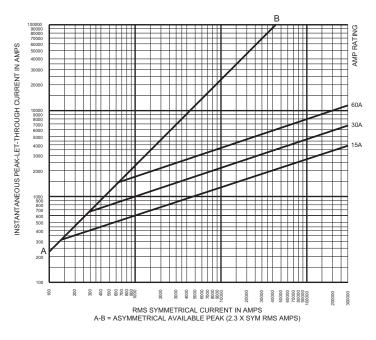
† Not for bolt-in applications.

Low-Peak<sup>™</sup> LPJ Class J 600Vac/300Vdc, 1-60A, dual element, time-delay fuses

# Time-current curves - average melt



## **Current-limitation curves:**



## **Current-limiting effects:**

Prospective		Let-through current (apparent RMS symmetrical vs. fuse rating)		
S.C.C.	15A	30A	60A	
1000	1000	1000	1000	
3000	1000	1000	1000	
5000	1000	1000	1000	
10,000	1000	1000	2000	
15,000	1000	1000	2000	
20,000	1000	1000	2000	
25,000	1000	1000	2000	
30,000	1000	1000	2000	
35,000	1000	1000	2000	
40,000	1000	2000	3000	
50,000	1000	2000	3000	
60,000	1000	2000	3000	
80,000	1000	2000	3000	
100,000	1000	2000	4000	
150,000	1000	2000	4000	
200,000	2000	3000	4000	
250,000	2000	3000	5000	
300,000	2000	3000	5000	

The only controlled copy of this data sheet is the electronic read-only version located on the Eaton network drive. All other copies of this document are by definition uncontrolled. This bulletin is intended to clearly present comprehensive product data and provide technical information that will help the end user with design applications. Eaton reserves the right, without notice, to change design or construction of any products and to discontinue or limit distribution of any products. Eaton also reserves the right to change or update, without notice, any technical information contained in this bulletin. Once a product has been selected, it should be tested by the user in all possible applications.

Powering Business Worldwide

Eaton 1000 Eaton Boulevard Cleveland, OH 44122 Eaton.com

Bussmann Division 114 Old State Road Ellisville, MO 63021 United States Eaton.com/bussmannseries

© 2016 Eaton All Rights Reserved Printed in USA Publication No. 1006 - BU-SB13688 February 2016

Eaton, Bussmann, Low-Peak and Safety J are valuable trademarks of Eaton in the US and other countries. You are not permitted to use the Eaton trademarks without prior written consent of Eaton.

CSA is a registered trademark of the Canadian Standards Group. IEC is a registered trademark of the International Electrotechnical Commission. NEMA is a registered trademark of the National Electrical Manufacturers Association. UL is a registered trademark of the

Underwriters Laboratories, Inc.

For Eaton's Bussmann series product information, call 1-855-287-7626 or visit: Eaton.com/bussmannseries

Follow us on social media to get the latest product and support information.

