Effective July 2017 Supersedes May 2002

BUSSMANN SERIES

Class T 600V open fuse blocks



Catalog symbol:

• T60_

Description:

Bussmann[™] series T600 fuse blocks are open fuse blocks for use with Class T fuses up to 600 amps in various pole configurations from 1- to 3-poles. T600 blocks use Bussmann series JJS fuses.

Specifications:

Ratings

- Volts: 600 V
- Amps: Up to 600A
- Withstand rating: 200kA RMS Sym.

Agency information

- UL Listed, UL 512, Guide IZLT, File E14853
- CSA Certified, C22.2 No. 39, Class 6225-01, File 47235
- RoHS compliant
- CE

Flammability

• UL 94 V0

Features

- Provide 1-, 2- and 3-pole open blocks for 600 Vac Class T fuses
- High 200 kA RMS Sym. Short-Circuit Current Ratings
- Class T fuse blocks have a small foot print, providing substantial space savings in equipment

Typical applications

- 600 V or less control systems
- · 600 V or less individual control circuits

Recommended fuses:

• JJS (see data sheet no.1029)



Technical Data 1116 Effective July 2017

Catalog no./term	inals		Poles	Fig.	Terminal AWG range/ type
Screw	Box lug	Amps			
T60030-1SR	T60030-1CR	Up to 30	1	1	SR 10-18 Cu CR 2-14 Cu/Al
T60030-2SR	T60030-2CR		2		
T60030-3SR	T60030-3CR		3	Ch 2-14 Cu/Ai	
T60060-1SR	T60060-1CR	31-60	1	2	SR 10-18 Cu CR 2-14 Cu/Al
T60060-2SR	T60060-2CR		2		
T60060-3SR	T60060-3CR		3		
_	T60100-1C	61-100	1	3	2/0-14 Cu/Al
_	T60100-2C		2		
_	T60100-3C		3		
_	T60200-1C	101-200	1	4	250kcmil-6 Cu/Al
_	1B0089*		3	5	
_	T60400-1C	201-400	1	6	600kcmil-2/0 Cu/Al
_	T60600-1C	401-600	1	7	(2) 600kcmil-4/0 Cu/Al

* UL Listed, Guide IZLT, File E14853, CSA Certified Class 6225-01, File 21455M18.

${\rm Dimensions}\,-\,{\rm in}$

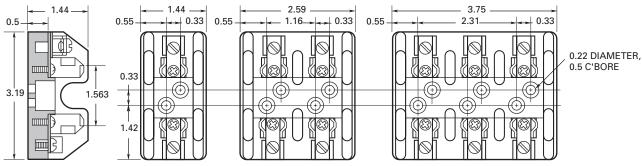


Figure 1. Up to 30 A

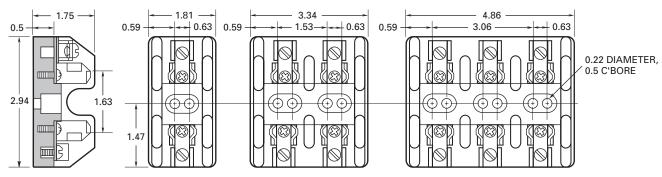


Figure 2. 31 to 60 A

Dimensions - in

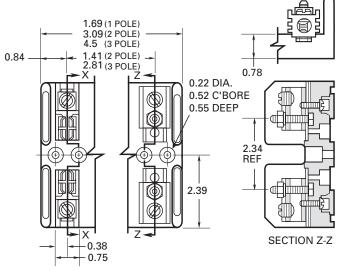


Figure 3. 61 to 100 A

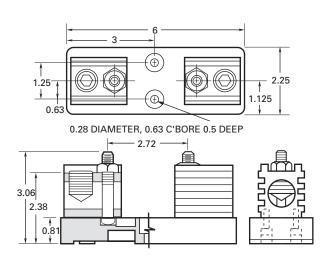


Figure 6. 201 to 400 A

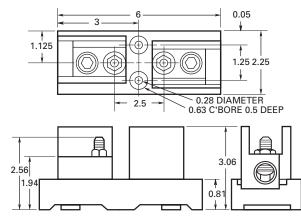
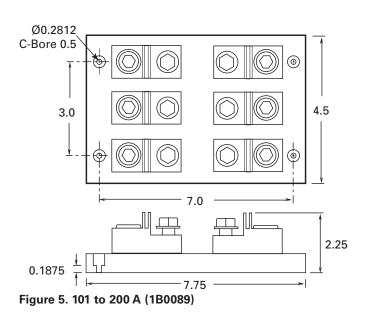
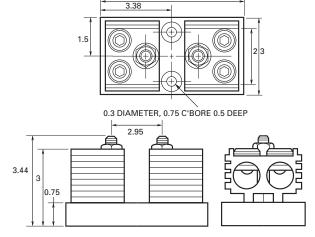


Figure 4. 101 to 200 A (T60200-1C)





6.75

Figure 7. 401 to 600 A

The only controlled copy of this data sheet is the electronic read-only version located on the Eaton network drive. All other copies of this document are by definition uncontrolled. This bulletin is intended to clearly present comprehensive product data and provide technical information that will help the end user with design applications. Eaton reserves the right, without notice, to change design or construction of any products and to discontinue or limit distribution of any products. Eaton also reserves the right to change or update, without notice, any technical information contained in this bulletin. Once a product has been selected, it should be tested by the user in all possible applications.

Eaton 1000 Eaton Boulevard Cleveland, OH 44122 Eaton.com

Bussmann Division 114 Old State Road Ellisville, MO 63021 United States Eaton.com/bussmannseries

© 2017 Eaton All Rights Reserved Printed in USA Publication No. 1116 - J02104 Julv 2017

Eaton and Bussmann are valuable trademarks of Eaton in the U.S. and other countries. You are not permitted to use the Eaton trademarks without prior written consent of Eaton.

 $\ensuremath{\mathsf{CSA}}$ is a registered trademark of the Canadian Standards Group. UL is a registered trademark of the Underwriters Laboratories, Inc.

For Eaton's Bussmann series product information, call 1-855-287-7626 or visit: **Eaton.com/bussmannseries**

Follow us on social media to get the latest product and support information.



E 17 • N

Powering Business Worldwide